Foreign Military Intervention and Empire

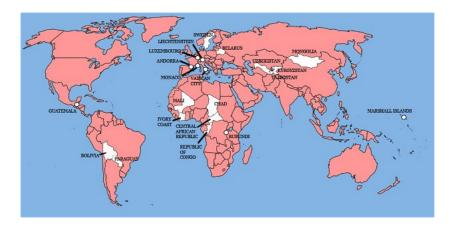
Just War or Just Politics? The Determinants of Foreign Military Intervention

Shannon Carcelli

CDD Minerva Workshop Presentation

November 24, 2015

Territorial Conquest Used to Be Common...



Source: www.telegraph.co.uk

Foreign Military Intervention and Empire

Period	Territorial conflicts	Conflicts resulting in redistribution of territory	Conflicts in which territory was redistributed	Territorial redistributions per year
1651–1700	14	11	79%	0.22
1701-1750	16	14	88%	0.28
1751-1800	12	8	67%	0.16
1801-1850	13	11	85%	0.22
1851-1900	14	10	71%	0.20
1901-1950	26	23	89%	0.46
1951-2000	37	10	27%	0.20

Source: Zacher (2001), "The Territorial Integrity Norm: International Boundaries and the Use of Force"

What Happened to Empire?

Data and Methods

Why was it replaced?

- Technological Changes (e.g. Gartzke and Rohner 2011)
- Institutional Changes (e.g. Lake 1992)
- Normative Changes (e.g. Fazal 2007)

How was it replaced?

- What were the motivations?
- Where do those motivations lead states today?

Foreign Military Intervention

The movement of regular troops or forces of one country inside another, in the context of some political issue or dispute.

- Pearson and Baumann 1993

Fazal 2007:

- "Would-be conquerors will turn to alternative means to achieve the ends formerly sought through conquest."
- Globally: decrease in conquest → increase in foreign military intervention

More Similarities

Data and Methods

- Short-term intervention for long-term goals
 - Installing new leader
 - During a crisis
- Territory economically, rather than strategically, important
 - Some industries require certain type of territory (e.g. mining)
 - If economic motivations drive imperialism, they can drive new policies too

Two Theories of Empire

Data and Methods

Metrocentric:

- Imperial ambitions driven by home states' protection of vulnerable investments (Frieden 1994)
- Site-specific investments vulnerable to nationalization/hold-ups
- More primary production investments (e.g. raw materials, agricultural goods) \rightarrow More intervention

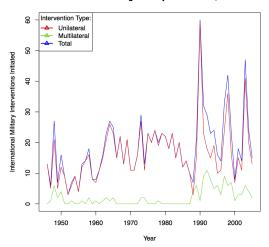
Pericentric:

- Imperial expansion into host states that can't protect domestic industry (Blanken 2012)
- Lack of "assurance institutions" makes it hard for a host state to work with anyone
- Better rule of law → Less intervention

Foreign Military Intervention and Empire

International Military Intervention Dataset

Worldwide Count of Foreign Military Interventions, 1946 - 2005



Independent Variables

Data and Methods

Primary Production Model:

Foreign Military Intervention and Empire

- Disaggregated trade data (Comtrade); 1962-2013
- Raw Materials, Agricultural Goods, Manufactured Products
- $Int_{iit} = \alpha + \beta_1 raw_{iit} +$ $\beta_2 agr_{iit} + \beta_3 man_{iit} +$ β_4 controls_{iit} + θ_t + ϕ_i + ϵ_{iit}

Assurance Institutions Model:

- Property rights data; 1984-2013
- "Law and Order Tradition." International Country Risk Guide (ICRG)
- Int_{it} = $\alpha + \beta_1$ RuleofLaw_{it} + β_2 controls_{it} + θ_t + ϵ_{it}

Methods

- Units: Country-year; dyad-year
- Controls: GDP, Wars, GDP/capita, Military Power, Polity, Alliance, S-Score, Contiguity, Splines, Fixed Effects
- Rare Events Logit
- Intervention onset as DV; drop ongoing interventions
- Alternative: Quasi-poisson

Primary Production Model

Theory

	Dependent variable:			
	Monadic Models			Dyadic Model
	(1)	(2)	(3)	(4)
Raw Materials	0.027***	0.028**	0.029**	0.135***
Manufactured Goods	0.002	0.023	0.028	-0.039
Agricultural Products	-0.112	-0.168	-0.176	-0.013
Civil War		0.788***	0.687***	0.966***
GDP _i		-0.000	-0.000	-0.000
CINC		24.895 ***	26.334***	-5.949
Polity;		-0.020	-0.016	-0.079***
MID		1.610***	1.561***	1.620***
Contiguous				2.858***
GDP_ipc				-0.0001**
GDP_ipc				0.0001***
GDP _i				-0.000
S-Score				-0.339
Polity _i				-0.035
Alliance				0.819***
Fixed Effects			Year	Year, Int
Constant	-3.201***	-3.996***	-3.532***	-6.648***
Observations	2,539	2,163	2,163	233,199
Log Likelihood	-446.573	-341.575	-324.289	-903.941
Akaike Inf. Crit.	907.146	707.150	754.577	2,247.883

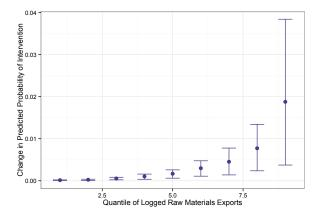
Note:

*p<0.1; **p<0.05; ***p<0.01

Results

Theory

Primary Production Model



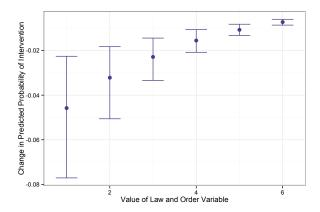
Assurance Institutions Model

Data and Methods

		Dependent variable	2:	
	Unilateral Intervention			
	(1)	(2)	(3)	
Rule of Law	-0.329*** (0.070)	-0.286*** (0.085)	-0.342*** (0.093)	
Civil War		0.462* (0.242)	0.433* (0.241)	
GDP		-0.000 (0.000)	-0.000 (0.000)	
CINC		14.129** (6.101)	13.159** (6.005)	
Polity		-0.011 (0.016)	-0.013 (0.016)	
MID		1.342*** (0.220)	1.272*** (0.232)	
Fixed Effects Constant	-1.590*** (0.323)	-2.490*** (0.410)	Y -2.071*** (0.594)	
Observations Log Likelihood Akaike Inf. Crit.	2,698 449.345 908.690	2,432 -378.988 777.975	2,432 -369.129 802.257	

Foreign Military Intervention and Empire

Assurance Institutions Model



Conclusion

Data and Methods

- Foreign military intervention a modern-day substitute for imperialism
- Economic motivations explain it, both metrocentric and pericentric
- More Questions:
 - What other substitutes (foreign aid, sanctions, etc.)?
 - Multilateralism

Thank you!

Conclusion

Data and Methods

Table: UN Comtrade Category Coding

Raw Materials		
Code Category Description		
Crude materials, inedible, except fuels		
Mineral fuels, lubricants and related materials		
Chemicals		
Agricultural Goods		
TC Code Category Description		
0 Food and live animals		
1 Beverages and tobacco		
Animal and vegetable oils and fats		
Manufactured Products		
ode Category Description		
Manufact goods classified chiefly by material		
Machinery and transport equipment		
8 Miscellaneous manufactured articles		